

Welcome to Families on Faith Adventure Home

This resource has been put together for you by the United Reformed Church Children's and Youth Work team and the synod CYDOs and their equivalents.







Bible context -John

The book of John is believed to have been written by John the disciple of Jesus arcances. John wants his readers to realise that Jesus was **Sod**'spart of the Trinity. John was a normal, working class fisherman when he met Jesus and became a disciple. John's writing relates well to everyday people and is often the first book in the Bible that new Christians will read.

Onlineversions of the story


Watch and listen

Cartoon version by Crossroads <u>Kids https://www.youtube.com/watch?v=1FT04jj</u>h3Q8 Cartoon by Saddleback <u>kids https://www.youtube.com/watch?v=Dca8SSx</u>XCmM Retold by children https://www.youtube.com/watch?v=_LBGkca_OXQ

Dance and sing

Every move I ake https://www.youtube.com/watch?v=MPvnZILn6EY Healer by Kids Praise https://www.youtube.com/watch?v=R9iL88 qxjHo Nothings too big by Dag Horley

https://www.youtube.com/watch?v=Yopo6DvV9Z8&list=RDYopo6DvV9Z8&start_radio=The story sung by Carman https://www.youtube.com/watch?v=zWR534c5cr4
Rise up by Cain https://www.youtube.com/watch?v=pw8IgPHRBr4



The Story John 11 (adapted from the lew International Readers Version)

A man named Lazarus was sick. He was from Bethany, the village where Mary and her sister



Jesus wept.

Then the Jews said, "See horwich he loved him!"

But some of them said, "He opened the eyes of the blind man. Couldn't he have kept this man from dying?"



Ideas to retellexplore the story

Impossible challenges

Miracles are God doing the impossible. Have some fun exploring that idea with these 'impossible'







Pray Together

Bread Prayers

God provides for all our needs; satisfying our hunger, both physical and spiritual. Jesus will be with us through the difficult times and the good. Nothing is too big or impossible for God but we must learn to trust and to be patient.

When you make bread, you mix up the ingredients **and**hey come togethethe yeast works with the other ingredients and makes the bread rise.

Have a go at making some breald you do not have the ingredients, you can get a packet of bread mix which is all ready and you just have to add water.

As you knead the mix and then knead the dough, ask God to help you in the difficult times.

As you mould the dough into a loaf or some rolls, ask God to mould you and be your guide.


As you wait for the dough to ristake time to be still with God. Find somewhere quiet and talk to God about the things you find impossible or too big to deal with. Ask God to help you and know that, no matter what, God is always with you. But as the dough takes time to rise, so you camutry God. God will act when the time is right.

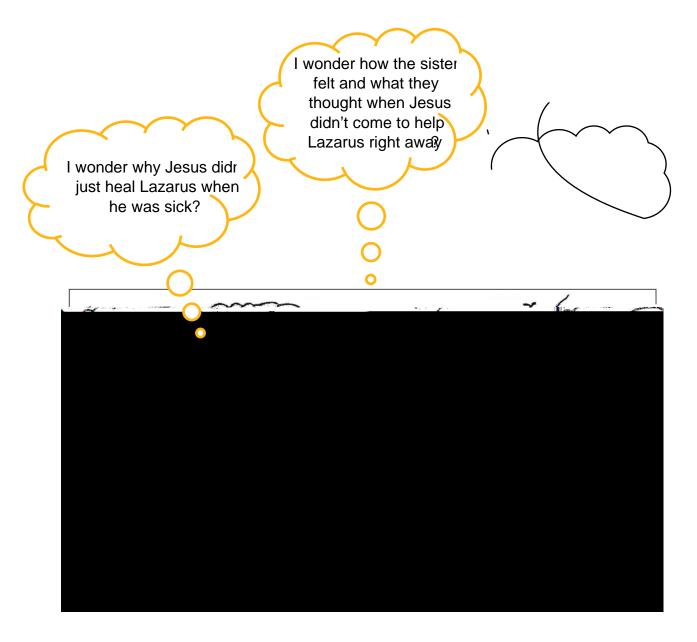
When the bread has proved, you can bake it.

Share the bread together and give thanks for all that God provides.











TO DO TOGETHER...

Messy play for Lazarus

Cogs

You will need: Cog template

Some thick card Cocktail sticks

Or alternatively Pringle lids

Ice lolly sticks
Milk Bottle tops
Pop bottle tops

What you do:

Cut the individual cog shapes out carefully. Stick them onto some thick card and cut the shape out. (This may need a grown up) Cut a hole in the base board the size of a marble. Place the biggest cog over the hole so that, when the cog turns, you can see the hole in the base board through the hole in the cog once every rotation.

Decorate your cogs. Position them so that they connect using a drawing pin, and then secure them in place using cocktail sticks.

Placea marble in a cut out on the last cog. Turn the first cog and see them all turn in different directions, and wait, waitwait until plop, the marble falls.


Alternatively...Cut slits around ar ingle lid and insert the half ice lolly sticks.

Secure them in the middle using glue or strong tape - we don't want the sticks moving about. Attach a milk bottle top to the cog with the open side outwards.

Glue a pop bottle top onto the base boardhie correct position to stop the cogs moving about too much, but so they can rotate freely. Make three and position the them in the same way as above.







Our Walking the Way Challenge this time is..



Adventurers Go!

You've shared together, now share with us!

Why not send photos of your crafts, your treasure boxes, your Walking the Way challenges or dress up to make a tableau of the Big Story and take a photo to send in.

Email your photos to lorraine.webb@uc.org.uk



Templates

